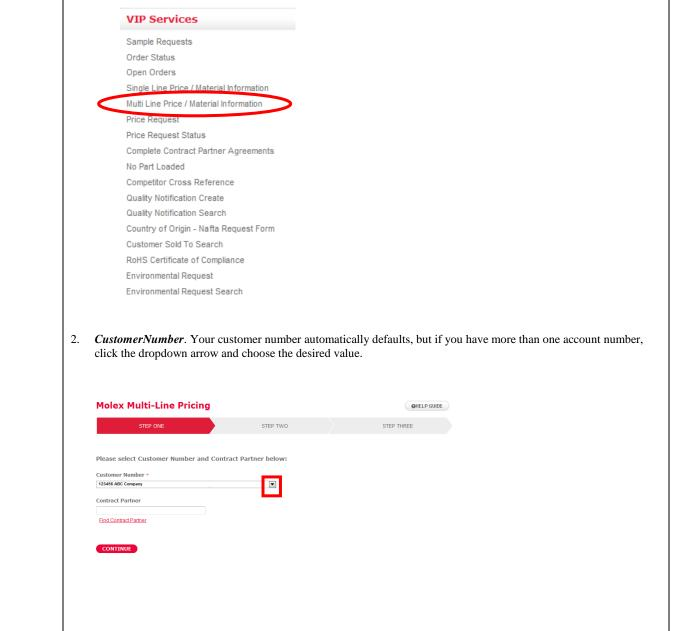
Using the Molex VIP Site

Display multi line price / material information Use the following function(s) to submit as many part numbers as needed and retrieve such data as price, lead-time, and MOQ/SPQ etc.. You can manually type the part numbers and quantities or upload from a Microsoft Excel spreadsheet.

Function	Description
Process single materials	Use this function for price requests for one or a few parts by typing them individually into the screen.
Display multi line price/material information	Without Profile - Use this function to upload multiple parts, quantities and contract partner numbers (optional) from a MS Excel spreadsheet as needed.
Display multi line price/material information	With Profile - Use this function to upload multiple parts, quantities and contract partner numbers (optional) from a MS Excel spreadsheet as needed while creating a spreadsheet profile that can be used for future orders.

1. Under the VIP Services section, click the *Multi Line Price / Material Information* link.





Process	To enter only a few part number(s) and quantities, complete the following process	:
single materials	STEP ONE	
	 Select Customer Number (NOTE: This field should automatically contain your so there is more than one sold-to number click on the drop-down menu to select an appro Partner (Optional) 	
	a. Select Continue	
	Molex Multi-Line Pricing	
	STEP ONE STEP TWO STEP THREE	
	Please select Customer Number and Contract Partner below:	
	Customer Number * 123456 ABC Company	
	Contract Partner	
	Find Contract Partner	
	CONTINUE	
	STEP TWO	
	2. Select number of parts to be entered from the drop down menu.	
	Home: Material Search Molex Multi-Line Pricing OHELP GUIDE	
	STEP ONE STEP TWO STEP THREE	
	Customer:	
	ABC Company, LISLE Contract Partner:	
	Enter parts and quantities below or import from spreadsheet	
	Select number of part(s) to be entered?	
	All Molex, Customer or Quantity P Competitor PH/ Emp Ne/OR PM Purchase of Contract Partner Breaks or Other Par Value Days Perchase of Devery Delivery	
	Currency Weeks Plant	
	25 30 40 <th></th>	
	3. Enter Part Number, Quantity and Contract Partner (if applicable)	
	Home: Material Search Molex Multi-Line Pricing OHELP GUIDE	
	STEP ONE STEP TWO STEP THREE	
	Customer:	
	ABC Company, LISLE Contract Partner:	
	Enter parts and quantities below or import from spreadsheet	
	Select number of part(s) to be entered?	A: Enter part number(s), (Customer part number,
		Molex part number, or old
	U/M Lead MOQ All Molox, Customer or Quantity Drice Net Time Competitor PR/Eng. Available to Description Contract Partner Breaks or DPP Force Net SPQ No(Jdd NN Available to Description Contract Partner Breaks or DPP Value Days Duterer	eng. number (Woodhead) and Competitor parts (See Molex
	Currency Weeks "Plant"	Cross-reference on main
	A B Contract Pather C	page)
	Contract Pathies Contract Pathies Contract Pathies Contract Pathies Contract Pathies	B: Quantity to be priced
	Contract Parkner	C: Contract Partner will appear
	ADD PART+ REMOVE SELECTED UPDATE GO BACK CONTINUE	(Optional); however, can enter here as needed
	4. Select Update	
	Note: Reviewing the returned data (Page 17)	
L		

Display multi-line	This procedure allows you to upload a spreadsheet containing part numbers, quantities and contract partner number(s) (if applicable) and then will provide you the ability to download results into a Microsoft excel spreadsheet.					
price/material	<u>WITHOUT I KOT ILL</u>					
information - Microsoft	STEP ONE					
Excel	1. Select Customer Number (NOTE: This field should automatically contain your sold-to number. However in an instance where					
Spreadsheet (xls and xlsx)	there is more than one sold-to number click on the drop-down menu to select an appropriate customer number.) / Enter Contract Partner (Optional)					
	a. Select Continue					
	> Home: Material Search Molex Multi-Line Pricing OHELP GUIDE					
	STEP ONE STEP TWO STEP THREE					
	STEP ONE STEP INCE					
	Please select Customer Number and Contract Partner below:					
	Customer Number * 54321 ABC Company, LISLE					
	Contract Partner					
	12345678 Find Contract Partner					
	CONTINUE					
	STEP TWO 2. Select Import from spreadsheet					
	Molex Multi-Line Pricing					
	STEP ONE STEP TWO					
	Customer:					
	0000139378					
	Contract Partner:					
	Enter parts and quantities below or import from spreadsheet					
	a. The following pop-up window will appear					
	3. Locate Microsoft Excel spreadsheet from your computer (Browse)					
	a. Does Row 1 Contain Column Headings: Yes or No (select appropriate options)					
	 b. Is the spreadsheet formatted by 1st column Material; 2nd column Qty and 3rd column Partner Number? 					
	i. Yes = Select Upload File (If No proceed to Page 15 to map columns and create profile)					
	Multiple Part Number Import					
	C:\Users\kbirkholt\Desktop\Global System Sales Analyst\VIP Documents\Mulit-Line Redesign Information\Sager Spreadsheets for Testing\Sg *MS Excel format supported (vis and xisx)					
	Does Row 1 Contain Column Headings: O Yes 🔍 No					
	Is the spreadsheet formatted by 1st column Material; 2nd column Qty and 3rd column Partner Number?					
	I Yes No					
	CANCEL UPLOAD FILE					



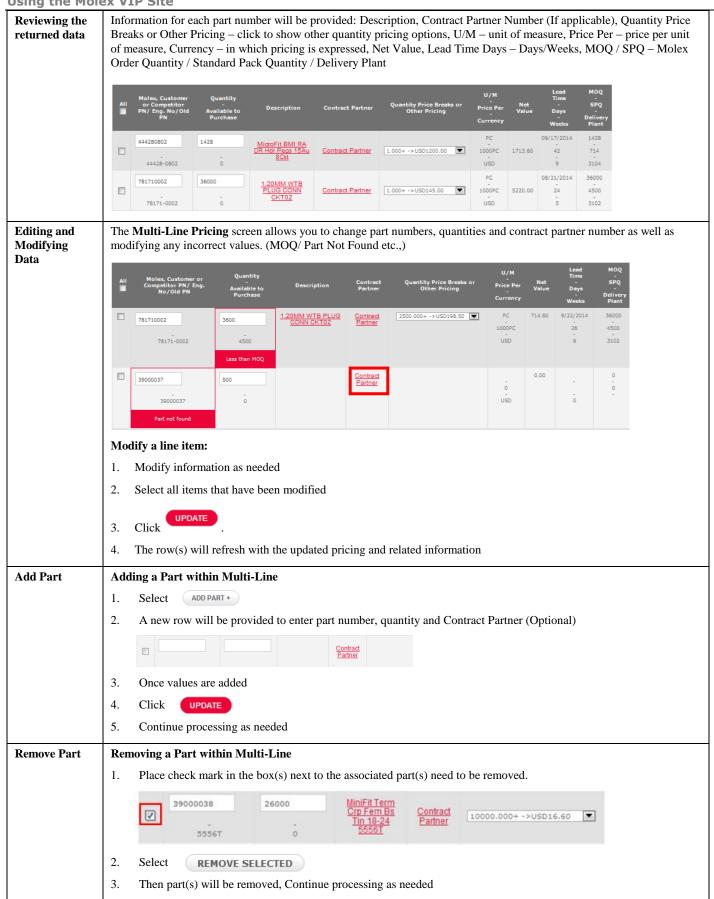
	4. Information from the file is uploaded and data is provided as shown below.
	Molex Multi-Line Pricing OHELP GUIDE
	STEP ONE STEP TWO STEP THREE
	Customer:
	54321 ABC Company, LISLE Contract Partner:
	Page: 12
	ADD PART+ REMOVE SELECTED UPDATE GO BACK CONTINUE
	Moles, Quantity U/M Lead MOQ
	All Customer or Contract Quantity Price Breaks or Other Price Per Net SPQ Competitor Available to Description Partner Pricing Price Per Value Days No /Old PN Purchase Currency Wanted Definity No /Old PN Purchase
	444250502 1425 PC 08/21/2014 1425
	MiooFit BMI RA DR Hdr Pegs 15Au 8Ckt 1000.000+ ->USD+1232.80 ▼ 1000.9C 1760.44 42 714 44428-0802 0 USD 9 3104
	781710002 36000 1.20MM WTB PLUG CONN PC 07/2M/2014 36000 25000.000+->USD+770.40 1000PC 5593.20 24 4500
	CKT02 120000000000000000000000000000000000
	Note : If the spreadsheet has more than 60 parts; pages numbers will be provided in top left hand corner.
	Note: Proceed to Reviewing the returned data (Page 17)
Display multi-line	This procedure allows you to upload a spreadsheet containing part numbers, quantities and contract partner number(s) (if applicable) and then download the results into a Microsoft excel spreadsheet.
price/material	WITH PROFILE (Create a spreadsheet profile that can be used for future orders.)
information -	WITH TROPILE (Create a spreadsheet prome that can be used for future orders.)
Microsoft	STEP ONE
Excel Spreadsheet	1. Select Customer Number (NOTE: This field should automatically contain your sold-to number. However in an instance where
(xls and xlsx)	there is more than one sold-to number click on the drop-down menu to select an appropriate customer number.) / Enter Contract Partner (Optional)
	a. Select Continue
	> Home: Material Search
	Molex Multi-Line Pricing OHELP GUIDE
	STEP ONE STEP TWO STEP THREE
	Please select Customer Number and Contract Partner below:
	Customer Number *
	54321 ABC Company, LISLE
	12345678
	Find Contract Partner
	CONTINUE
	STEP TWO 2. Select Import from spreadsheet
	Molex Multi-Line Pricing
	STEP ONE STEP TWO
	Customer:
	0000139378 Contract Partner:
	Enter parts and quantities below or import from spreadsheet
	a. The following pop-up window will appear



3.	
	Locate Microsoft Excel spreadsheet from your computer (Browse) a. Does Row 1 Contain Column Headings: Yes or No (select appropriate options)
	b. Is the spreadsheet formatted by 1st column Material; 2nd column Qty and 3rd column Partner Num
	i. NO = Select Upload File
	b. User spreadsheet profile
	i. Select existing profile name from drop down menu (if previously created) OR
	ii. To create New Profile (name your profile)
	c. Select Next
	Multiple Part Number Import
	Ci/Users\kbirkholz\Desktop\Global System Sales Analyst\VIP Documents\Mulit-Line Redesign Information\Sage Browse
	*MS Excel format supported (xls and xlsx) Does Row 1 Contain Column Headings: Yes S No
	Is the spreadsheet formatted by 1st column Material; 2nd column Qty and 3rd column Partner Number?
	♥ Yes ♥ No
	User spreadsheet profile? New Profile
	Name your profile:
	CANCEL NEXT
	column 5 column 9 column 9 column 9 column 10 column 10 colu
5.	The profile will be saved for future reference.
6.	Information from the file is uploaded and data is provided as shown below.
	Molex Multi-Line Pricing
	one one one one make
	Customer: 64321 ABC Company, LISLE
	Customer: 64321 ABC Company, LISLE Contract Partner: Tage: 12
	Customer: 84321 ABC Company, LISLE Contract Partner:
	Customer: SA321 ABC Company, LUSLE Contract Partner: Date: 12 ADD PART+ REMOVE SELECTED UPGATE COLLECT Markets Contract Partner: Contract Pa
	Customer: SA22 ABC Company, LISLE Contract Partner: Torus 1 2
	Cutotomer: SAST ASC Company, LISLE Contract Pattore: Contract Patto

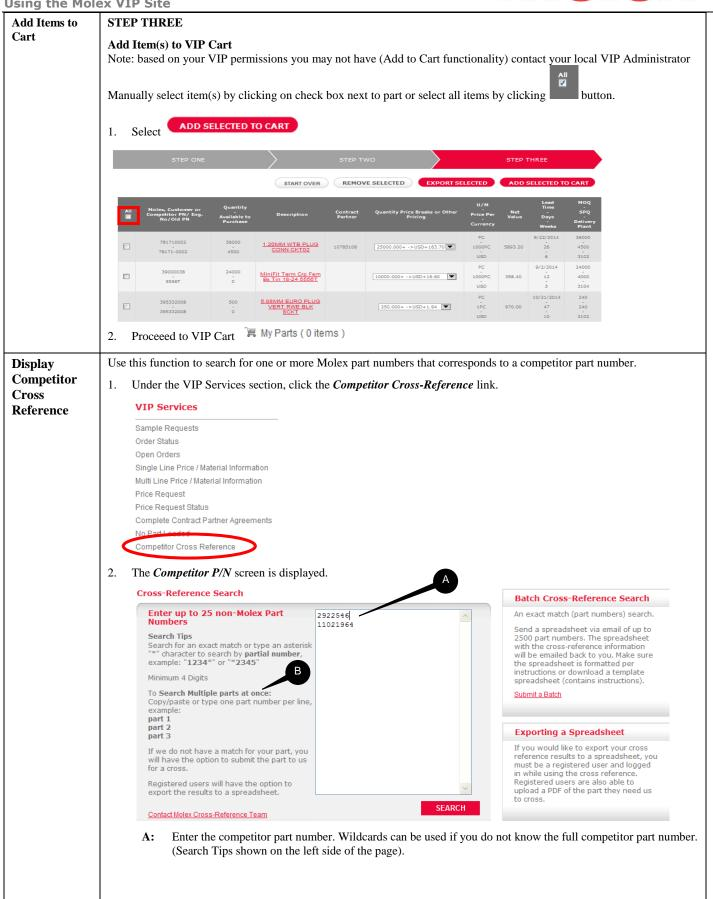








	Using the Molex VIP Site
Processing	Processing Data – Once all items have been review
Data (Export to MS Excel file or Add to Cart)	(Note: It is very important if you make any changes to always click the UPDATE button to apply changes to the part detail.
of Add to Cart)	1. Select item(s) to export to MS Excel spreadsheet or add to cart.
	2. Manually select item by clicking on check box next to part or select all items by clicking button.
	3. Select Continue
	ADD PART + REMOVE SELECTED UPDATE GO BACK CONTINUE
	All Moles, Customer or Quantity U/M Lead MOQ All Moles, Customer or Quantity Description Contract Quantity Price Breaks or Other Price Per Net - SPQ Competitor PN/ Eng, Available to Description Partner Pricing - SPQ No/Old PN Purchase Delivery Weeks Plant
	78171.0002 36000 1.20MM WTB PLUG CONN CKT02 10785108 25000.000+ ->USD163.70 C 1000PC 5893.20 26 4500 78171-0002 4500 CKT02 10785108 25000.000+ ->USD163.70 C USD 6 3102
	39000038 24000 MiniFit Term Crp Fem Bs Tin 18:24 Contract Partner PC 9/2/2014 24000 5556T 0 5560T 10000.000+ ->USD16.60 T 1000PC 398.40 12 4000
Export to MS Excel file	STEP THREE Export to MS Excel file
	1. Select item(s) to export to MS Excel spreadsheet or add to cart.
	2. Manually select item by clicking on check box next to part or select all items by clicking button.
	STEP ONE STEP TWO STEP THREE
	START OVER REMOVE SELECTED EXPORT SELECTED
	All Moles, Customer av Quantify Cantract Quantify Price Breaks or Other Price Par Value Days Compatible Parts Available to Description Cantract Quantify Price Breaks or Other Price Par Value Days
	Partname Currency Weeks Editory 781/70002 36000 1.20448 WTB PLUG 1078508 2000-000+>USD-163.70 1000PC 589.30 26 4500 1917-0002 4300 CONN-CHT02 1078508 2000-000+->USD-163.70 1000PC 589.30 26 4500
	USD 6 3102 34000038 24000 MiniFit Term Con Fem B Trin 1824 5560T 100000 000+->USD+>16.60 10000000 288.40 13 4000
	USD 3 3104 945313006 500 5.00MM EURO PLUO 950312008 5 5.00MM EURO PLUO 195312008 5 5.00MM EURO PLUO 1950 100 47 240
	UBD 10 3222
	3. Select EXPORT SELECTED
	4. Save file to local computer or Open within Excel
	File Download Do you want to open or save this file? Name: multilne.xls Type: Microsoft Excel 97-2003 Worksheet From: mkwebga.global.molex.com Open Save Cancel A B C L Prime: Microsoft Excel 97-2003 Worksheet From: mkwebga.global.molex.com Open Save Molex Part Number Quantity Price 1 Quantity Price 2 Quantity Price 3 Molex Part Number Java Microsoft Excel 372
	While files from the Internet can be useful, some files can your computer. If you do not trust the source, do not open what's the risk? 444280802 1428 44428-0 1 1775.3 500 1473.4 1000 123.2 2500 1072 While files from the Internet can be useful, some files can what's the risk? 7817110002 36000 78171-00 1 264.3 500 440.2 198.5 500 187.5 877530650 2970 87759-0 1 721.2 500 655.6 1000 587 2500 541.8 50404500631 162005 504050- 1 710.2 500 645.7 1000 587 2500 533.6 444281802 756 44428-1% 1 3381.5 500 2817.9 1000 234.3 2500 2042 4386000027 2160 43860-0 1 870.1 500 566.1 1000 57.9 2500 588.1 526101033 12000 52610-10 1 639.2 500 581.1 1000



3.	part 2 part 3 Click SEARCH		
4.	Home: Cross-Reference Search > Cross-Reference Search Results Cross-Reference Search Results Search Results Summary Edit the list of results, SLAME or download/print/email f	tor future reference. Click on a manufacturer's part number to view matching Molex	
	Competitor Part Number	ufacturer Description	Status/Other mfd Molex Part Mate
	Competitor Part # Manu		